

# GRANNY FLAT Design Collection



## Make the most of your backyard

## with our granny flat designs

An Elevate Building Projects granny flat presents a wealth of

### benefits:

It's the perfectly sized self-contained home for adult children or elderly family members seeking independence, an investment opportunity to earn a rental income, or a convenient low maintenance accommodation option for the downsizer.

No matter your circumstances, our granny flat designs come in a range of shapes and sizes to suit your family, at whatever phase of life you are in.

And best of all, after a Building Approval is obtained, construction will be move-in ready in just 8 - 10 weeks. On top of that, the Queensland government has now doubled the first home owners grant to \$30,000 which includes Granny Flats (Valid until June 2025) **\*CONDITIONS APPLY** 

### **CONTENTS**

Page 3	OUR RANGES
Page 4 - 5	BAY SIDE
Page 6 - 7	BAY LODGE
Page 8 - 9	GREENLANE
Page 10 - 11	HERMES
Page 12 - 13	SPRINGFIELD
Page 14 - 15	THE ACORN
Page 16 - 17	THEIA
Page 18 - 19	ZEUS

### **OUR FACADE RANGES**

First impressions count and that's why we have designed a range of three package types to suit all budgets.



### **BASE RANGE**

Our Base range is for clients who have a tight budget but still want something that looks good. Built with exceptional quality at an economical price.

### **STANDARD RANGE**

Our Standard range is for clients who want a little more of a modern look. This range includes feature screening and hardieflex or weathertex cladding. This makes for a perfect addition to your property which will add value.

Our Base range features:

- · Colorbond cladding
- Colorbond Roofing
- 2.4 metre ceiling
- · Aluminium sliding door
- \* Conditions apply
- \* Can be applied to any design
- \* Can be applied to any design

Images in this brochure may depict items not supplied by Elevate Building Projects which include, but are not limited to, landscaping, pathways, driveways, decks, pergolas, fencing, letter boxes, pool, water features and Exterior lighting. Images are for marketing purposes only. Alternative facade upgrades available. All facades are based on 2.4m high ceilings unless otherwise indicated.



Our Deluxe range lets our clients

get in touch with their designer

side. Upgrade to matte black

unique door profile - the

Our Deluxe range features:

fixtures, higher ceilings, external feature walls, render or a

Our Standard range features:

- · Merbau posts and screening Linear board cladding Chrome finish fixtures • 2.4 metre ceiling
- · Feature walls

**DELUXE RANGE** 

choice is yours.

- · Matte black or brushed brass fixtures
- 2.7 metre ceiling and more...
- \* Can be applied to any design

### MODERN FUNCTIONAL LIVING





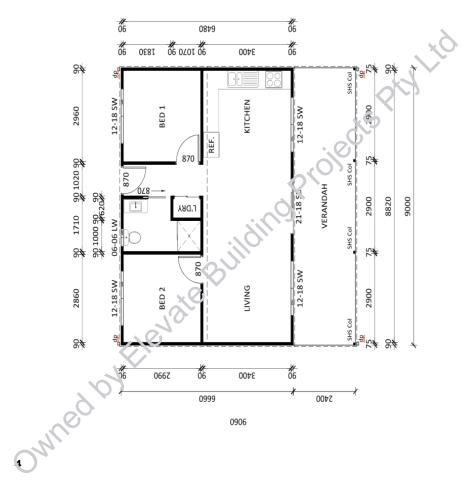
The Bay Side Series is our entry level build but don't let that fool you. Still built to a quality standard, this is perfect for people who want to build on a budget. If you're after an affordable two bedroom granny flat that is fully self contained. This would be the choice for you.

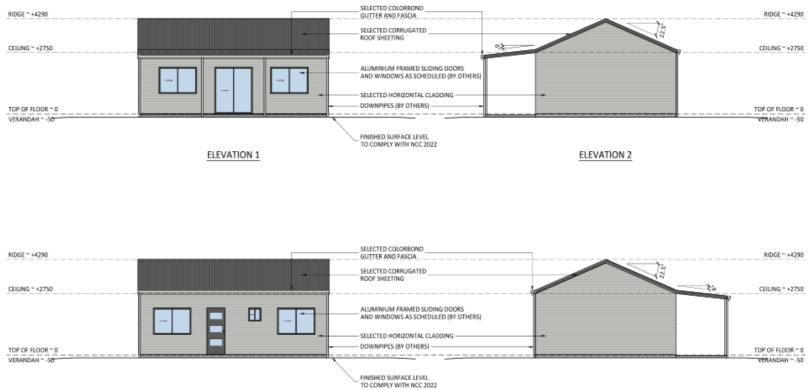
### DIMENSIONS

LIVING AR PORCH TOTAL AR

- 2 Bedroom

- Laundry





### ELEVATION 3

ELEVATION 4





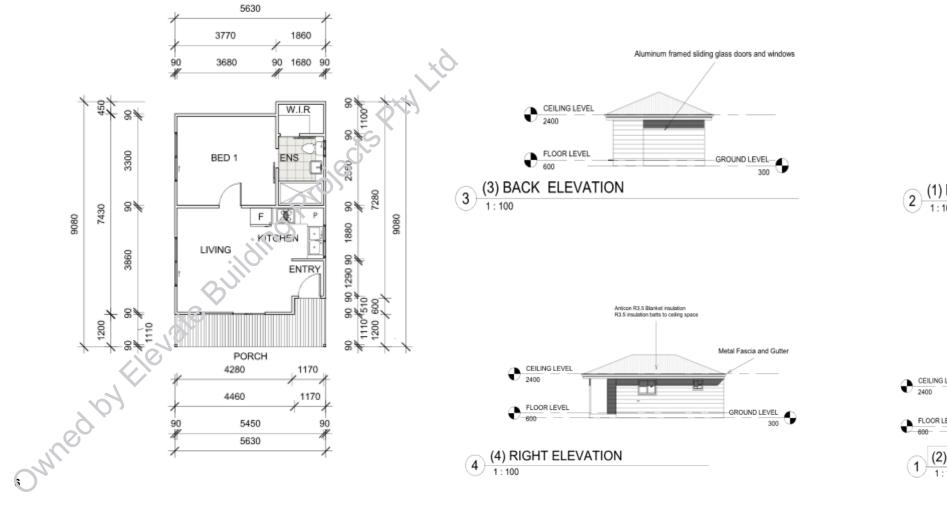
REA	58.32m2
	21.6m2
REA	79.92m2

### **BAY LODGE SERIES FEATURES/UPGRADES**

• Open plan living/kitchen Front verandah

### MODERN FUNCTIONAL LIVING







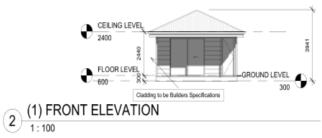
The Bay Lodge Series is petite but practical. Perfect for someone who would love to add massive value to their property while only paying a small price. This is perfect for that investor who wants a nice return on their investment.

## DIMENSIONS

LIVING AR PORCH TOTAL AR

- 1 Bedroom

- Seperate entry
- Added laundry









REA	41.9m2
	7.4m2
REA	49.3m2

### **BAY LODGE SERIES FEATURES/UPGRADES**

 Open plan living Kitchen plus meals

### SIMPLE AND ELEGANT

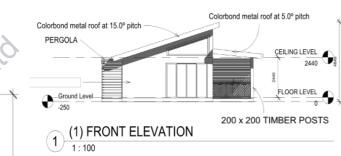




The Greenlane design has it all. This efficiently designed Granny Flat features an open plan dining and kitchen space and family rooms to create the optimum living area.

An exceptional feature is the covered BBQ patio, perfect for entertaining guests, making the Greenlane one of our most functional designs for living & entertaining.





TIMBER SCREEN

3 (3) BACK ELEVATION

m framed sliding glass doors and window

TIMBER SCREEN











### DIMENSIONS

LIVING AREA	59.9m2
COVERED PATIO AREA	34.2m2
TOTAL AREA	94.1m2

### **BAY LODGE SERIES FEATURES**

- 2 Bedroom
- Open plan living/kitchen
- Bathroom/laundry
- Covered BBQ Patio

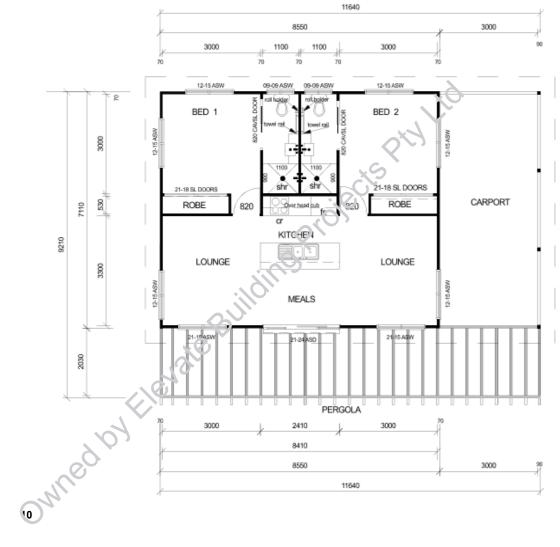
## HERMES



The Hermes offers indulgent family living where space is the ultimate luxury. With bedrooms located at either side of the home, privacy is key.

This home is built for those who love to lounge. With two large lounge areas. The kitchen is equipped with a large island bench with under bench seating, combine this with a decent sized meals area. Having family over for a well deserved meal is no problem at all.





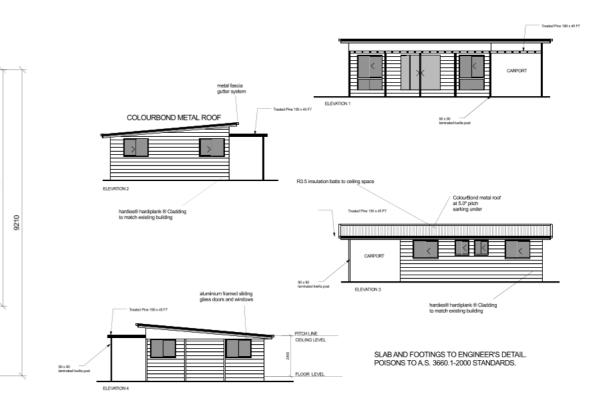
3000

230 e00

3300

110

⇒ 8



## DIMENSIONS

LIVING AREA CARPORT PERGOLA TOTAL AREA 59.61m2 22.22m2 24.4m2 106.23m2

### HEREMES SERIES FEATURES

- 2 Bedrooms
- 2 Bathrooms
- Carport (Optional)

### **ROOM TO LIVE**



The Springfield is the answer to affordable granny flat living. This home combines an open plan living and kitchen space and a large L-Shaped deck with room for the whole family. The living area is designed around the outdoor entertaining area, adding to the free flowing feel of the floor plan.

The base floorplan comes with the option for a free upgrade for an island bench with breakfast bar seating.

families.

3280

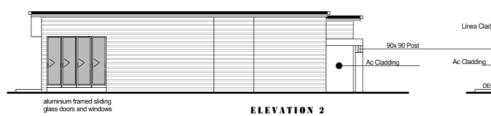
MIRON D'

6200



### DIMENSIONS

LIVING AREA	59.9m2
FRONT PORCH	4.7m2
L-SHAPED DECK	21.8m2
TOTAL AREA	86.4m2



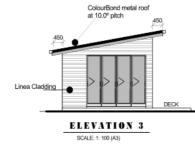
SCALE: 1: 100 (A3)



SCALE: 1: 100 (A3)

### **SPRINGFIELD SERIES FEATURES**

- 2 Bedrooms
- 1 Bathroom
- 1 Laundry
- L-Shaped deck



10mm SUPERCEIL TO CEILINGS

10mm PLASTERBOARD TO WALLS

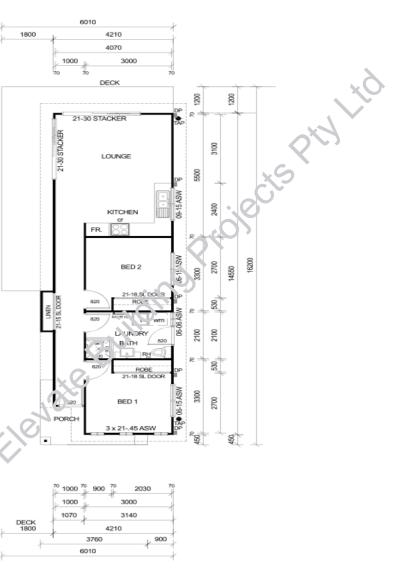




## **SPRINGFIELD**



The Springfield design meets the needs of today's small



### LIVABLE, STYLISH AND AFFORDABLE

## **THE ACORN**



The Acorn Series offers an open plan design; It's the perfect choice for those wanting a great home without breaking the budget.

The two bedrooms include built-in robes for essential storage and hanging space.

The base floorplan comes with the option for a free upgrade for an island bench with breakfast bar seating.

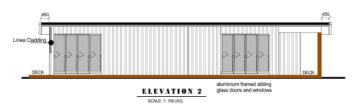
With the large open plan kitchen/dining, combined with the spacious deck area. This is the dream home for people who like to entertain.



### DIMENSIONS

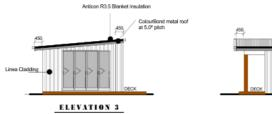
LIVING AREA	59.9m2
FRONT PORCH	6.3m2
DECK AREA	35m2
TOTAL AREA	101.2m2

## COLOURBOND METAL ROOF ROOF TRUSSES AT 900 CTRS FIXED TO MANUFACTURERS SPECS TO BE DESIGNED BY ENGINEER





10mm SUPERCEIL TO CEILINGS 10mm PLASTERBOARD TO WALLS

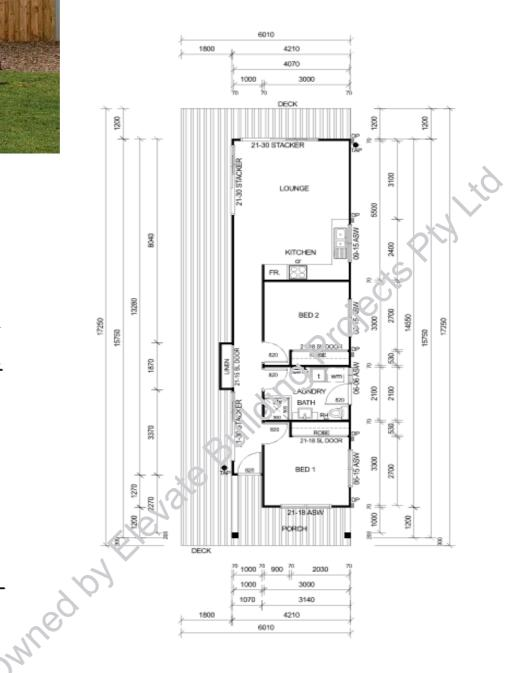




SLAB AND FOOTINGS TO ENGINEER'S DETAIL. POISONS TO A.S. 3660.1-2000 STANDARDS.

### **SPRINGFIELD SERIES FEATURES**

- 2 Bedrooms
- 1 Bathroom
- 1 Laundry
- Large deck area



### DIMENSIONS

LIVING AREA	59.95m2
PORCH	15m2
BBQ PATIO	12.05m2
TOTAL AREA	87m2

### SPRINGFIELD SERIES FEATURES

- 2 Bedrooms
- 1 Bathroom
- 1 Laundry
- 2 Deck areas

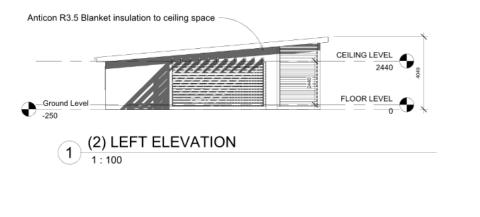


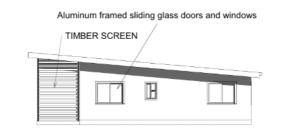
### MODERN FUNCTIONAL LIVING

# THEIA

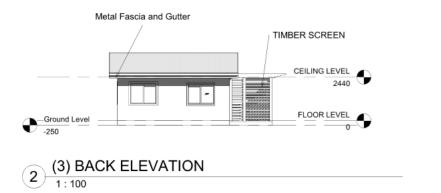


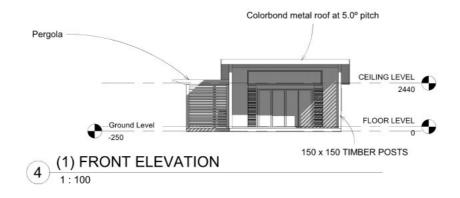
This efficiently designed Granny Flat features open plan dining, kitchen and living rooms, creating the optimum living area. The bedrooms come with a full-sized wardrobe for storage.

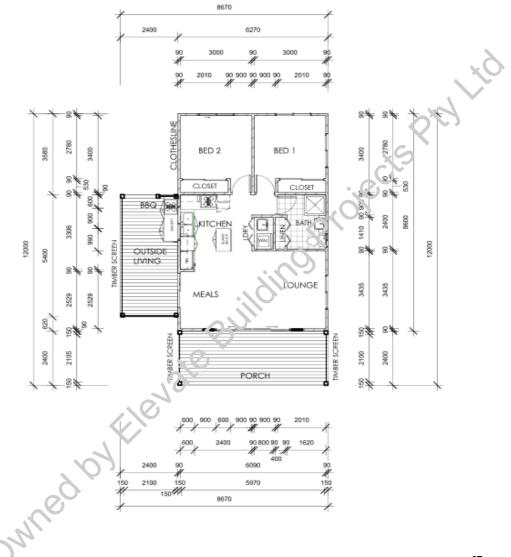
















Built with the laundry inside the cupboard to make use of available space. The Theia Series is compact without compromising on living space.

### DIMENSIONS

LIVING AREA 59.93m2 DECK TOTAL AREA

## 29.9m2 89.83m2

### **SPRINGFIELD SERIES FEATURES**

- 2 Bedrooms
- 2 Bathrooms
- 1 Laundry
- 2 Deck areas
- Study nook



### THE PERFECT HOME

## **ZEUS**

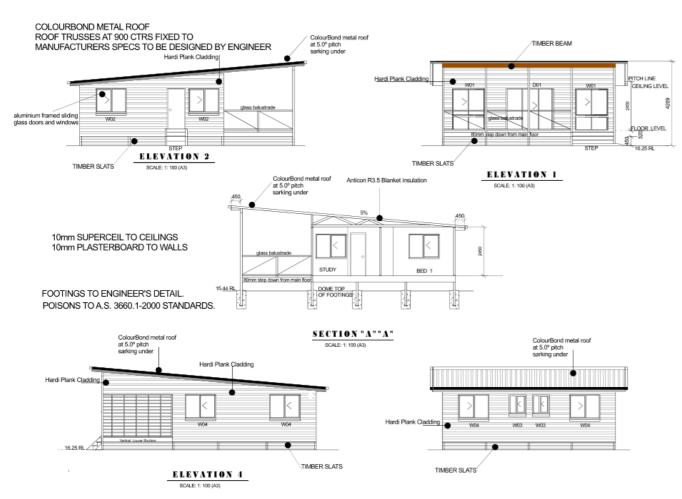


The Zeus Series design is ideal for buyers seeking open-plan living. It features two bedrooms with built-in robes and generous living spaces at the other end of the home.

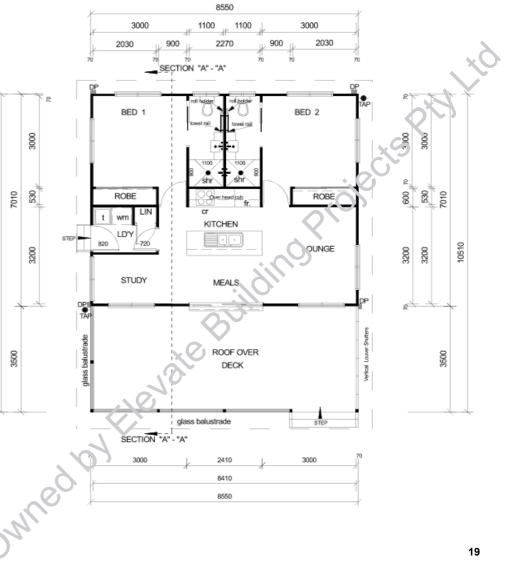
the small family.

10510

500











With the little study nook located at the front of the house, combined with front deck. This home is perfect for





BUNDABERG QUEENSLAND

P: 0480 357 232 elevatebuildingprojects.com.au

